# The Association Between Relationship Power and Dating Violence Among LGBT and Cisgender Heterosexual Adolescent Women



INDIANA UNIVERSITY SCHOOL OF SOCIAL WORK

M. Killian Kinney<sup>1</sup> & Finneran K. Muzzey<sup>2</sup>

<sup>1</sup>Indiana University School of Social Work, <sup>2</sup>Michigan State University



#### **BACKGROUND**

Dating violence (DV) is prevalent in adolescent women's romantic relationships. Power equity in relationships has the potential to buffer against experiences of DV, however, this has generally only been examined in cisgender heterosexual (CisHet) adolescent women's relationships. To fill this gap, we examined the association between relationship power and DV among LGBT adolescent women and their CisHet peers.

#### **PARTICIPANTS**

#### **CisHet Adolescent Women**

Sample size: 53.9% (*N*=213)
Age (*M*, *SD*): 16.0 (1.58)
Race (white): 41.9% (*N*=81)
Initiated sex (yes): 59.3% (*N*=124)
ACEs (*M*, *SD*): 3.1 (2.23)

#### **LGBT Adolescent Women**

Sample size: 46.1% (*N*=182) Age (*M*, *SD*): 15.8 (1.59) Race (white): 54.1% (*N*=92) Initiated sex (yes): 75.6% (*N*=137) ACEs (*M*, *SD*): 4.7 (2.09)

#### **METHODOLOGY**

#### **Data**

Baseline data from pre-surveys administered with one of two evidence-based sexual health education programming (*Teen Outreach Program* or *Be Proud! Be Responsible!*) to adolescents residing in areas of high unintended pregnancies.

#### Measures

Healthy relationship skills: 9-items,  $\alpha$  = .83 Communication skills: 6-items,  $\alpha$  = .81 Gender role attitudes: 5-items,  $\alpha$  = .58 Relationship power (Overall, Activities, Time, and Sex): Equal, participant power, or partner power

DV (Physical, Cyber, Control, or Coercive): all yes/no

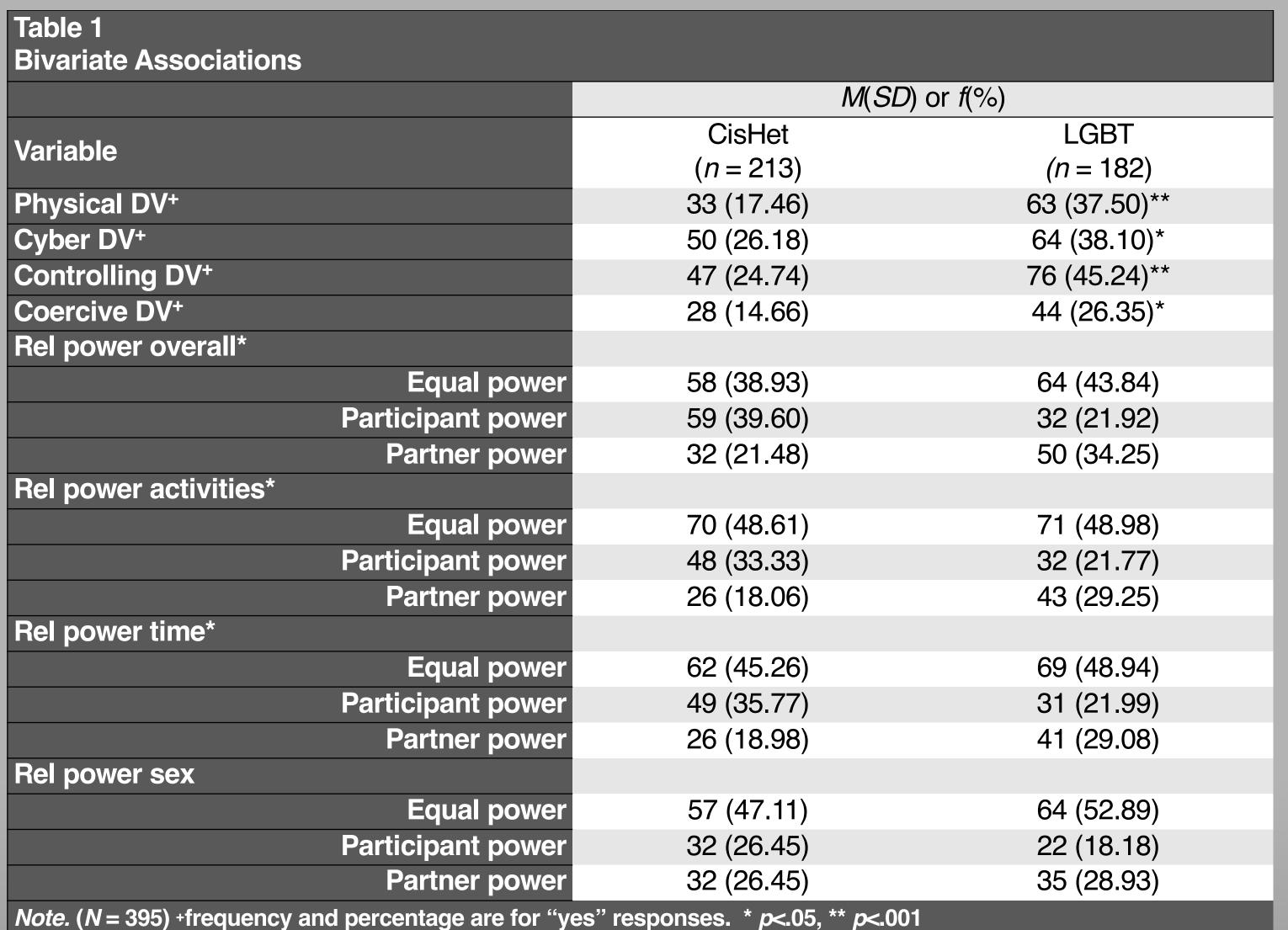
#### **Bivariate Associations**

Chi-square and T-tests to test for differences in relationship power and DV between CisHet and LGBT adolescent women (Table 1)

## Generalized Structural Equation Modeling GSEM used to assess associations between skills and values, relationship power, and DV (Table 2)

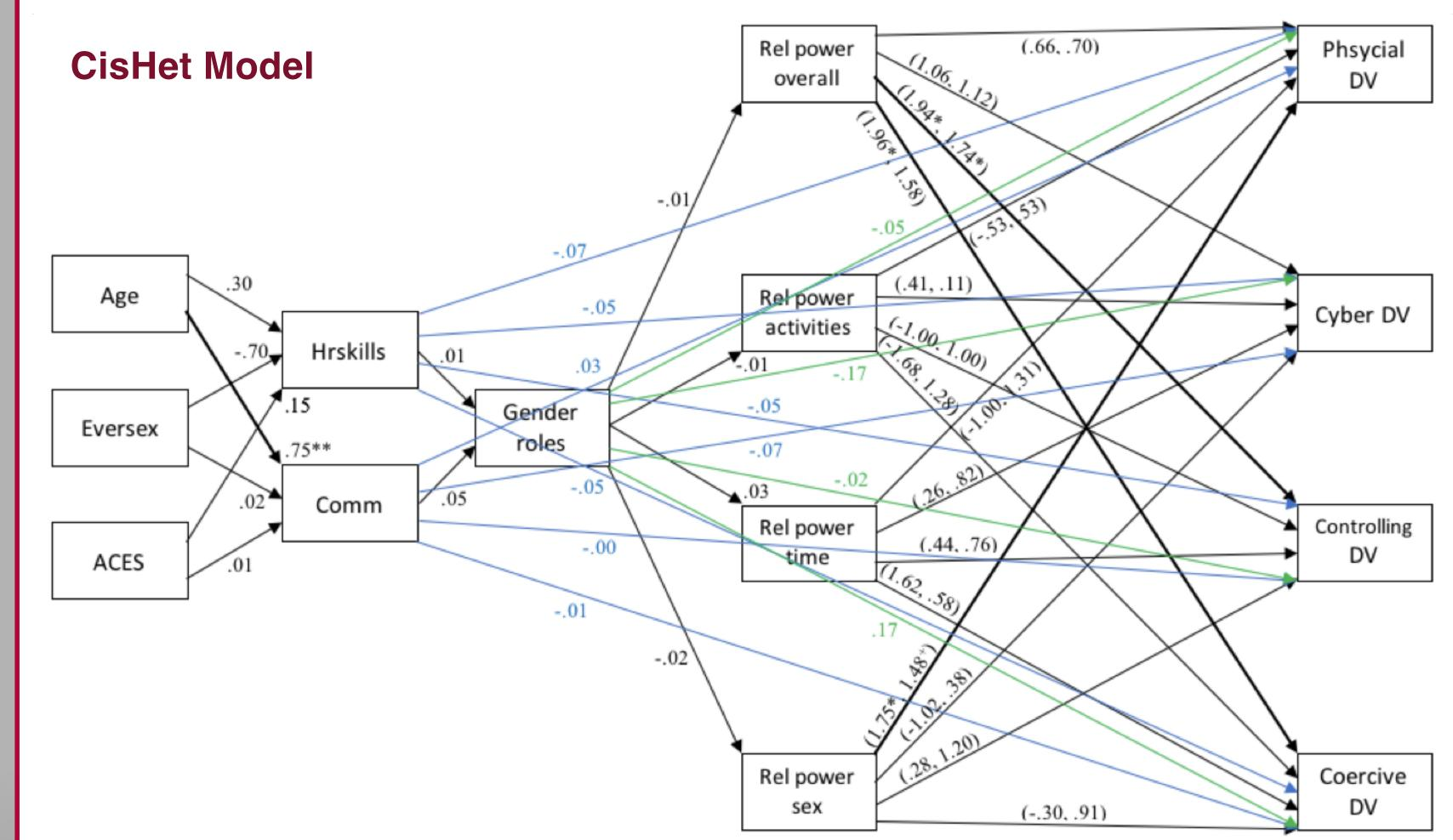
All models controlled for age, sexual initiation, and ACEs (Stata, v. 15)

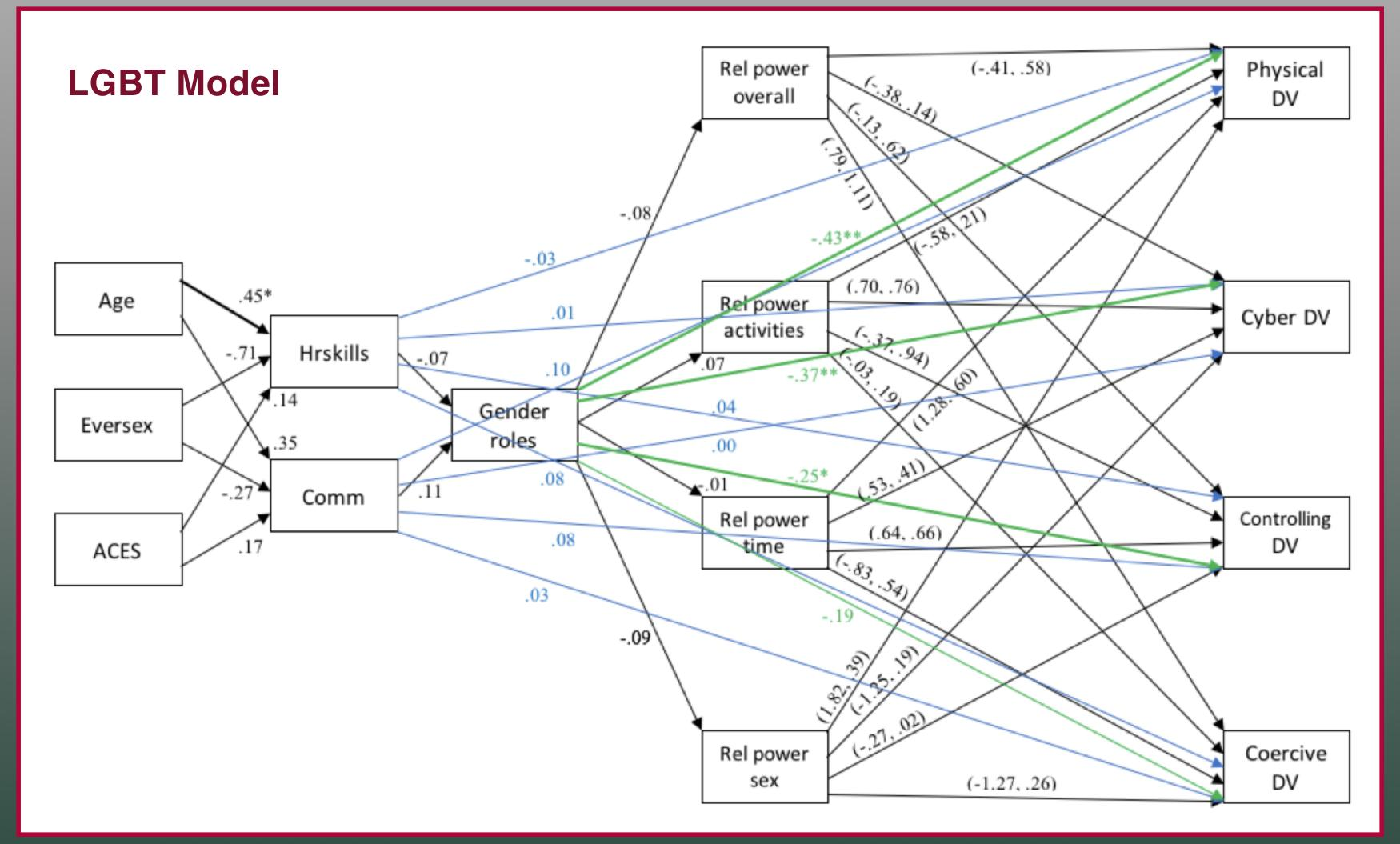
### RESULTS



	CisHet		LCRT	
			LGBT	
	β	SE	β	SE
Gender roles				
Physical DV	-0.05	0.12	-0.43**	0.12
Cyber DV	-0.17	0.12	-0.37**	0.11
Controlling DV	-0.02	0.11	-0.25*	0.10
Coercive DV	0.17	0.14	-0.19	0.10
Rel power overall (1, 2)				
Physical DV	(0.66, 0.70)	(0.78, 0.81)	(-0.41, 0.54)	(0.79, 0.73)
Cyber DV	(1.06, 1.12)	(0.68, 0.79)	(-0.38, -0.14)	(0.74, 0.69)
Controlling DV	(1.94, 1.74)	(074**, 0.81*)	(-0.13, 0.62)	(0.71, 0.68)
Coercive DV	(1.96, 1.58)	(0.95*, 1.00)	(0.79, 1.11)	(0.77, 0.73)
Rel power activities (1, 2)				
Physical DV	(-0.53, 0.53)	(0.88, 0.82)	(-0.58, 0.21)	(0.88, 0.67)
Cyber DV	(0.41, -0.11)	(0.75, 0.80)	(0.70, 0.76)	(78, 0.65)
Controlling DV	(-1.00, -1.00)	(0.81, 0.84)	(-0.37, -0.94)	(0.75, 0.64)
Coercive DV	(-1.68, -1.28)	(0.99, 0.92)	(-0.03, -0.19)	(0.82, 0.67)
Rel power time (1, 2)				
Physical DV	(-1.00, 01.31)	(0.89, 0.93)	(1.28, -0.60)	(0.77, 0.70)
Cyber DV	(0.26, -0.82)	(0.76, 0.89)	(0.53, -0.41)	(0.69, 0.68)
Controlling DV	(0.44, -0.76)	(0.76, 0.86)	(0.64, 0.66)	(0.68, 0.66)
Coercive DV	(1.62, 0.58)	(0.92, 0.96)	(-0.83, -0.54)	(0.75, 0.69)
Rel power sex (1, 2)				
Physical DV	(1.75, 1.48)	(0.87*, 0.75+)	(-0.82, 0.39)	(0.80, 0.69)
Cyber DV	(-1.02, -0.38)	(0.76, 0.70)	(-1.25, -0.19)	(0.77, 0.65)
Controlling DV	(0.28, 1.20)	(0.74, 0.72)	(-0.27, -0.02)	(0.72, 0.62)
Coercive DV	(-0.30, 0.91)	(0.90, 0.82)	,	(0.83, 0.65)

results are displayed; full results on handout.





#### DISCUSSION

- Our findings indicate that while equitable decision-making power in relationships is a salient factor in CisHet adolescent women's relationships, the more salient factor in LGBT adolescent women's relationships are gender role attitudes.
- Interventions and social work practitioners aiming to reduce dating violence among LGBT adolescent women should concentrate their focus on increasing relationship skills and attitudes.

#### **ACKNOWLEDGEMENTS AND APPRECIATION**

Health Care Education and Training, Inc. (HCET) HRSA T71MC00008-24-00; Grant to HCET